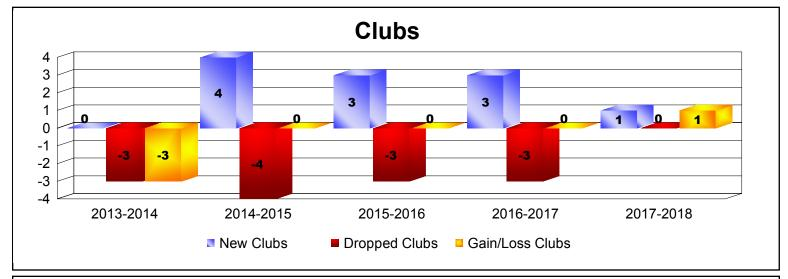
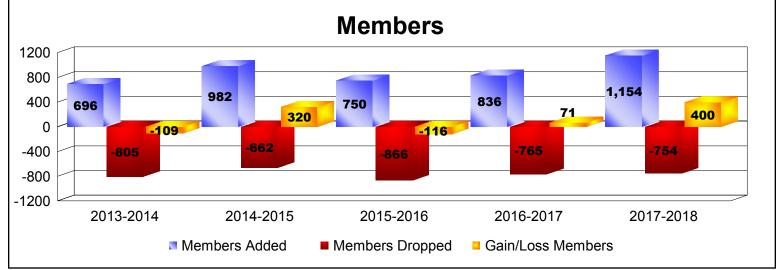
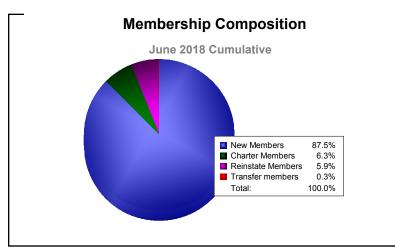
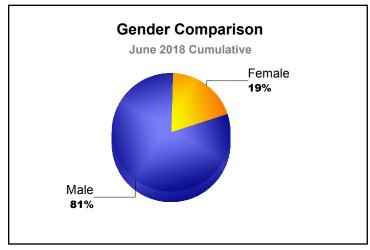
District 356 C
As of June 2018 Cumulative

Year	New Clubs	Dropped Clubs	Gain/ Loss Clubs	New Members	Charter Members	Reinstate Members	Transfer Members	Total Member Added	Total Members Dropped	Gain/ Loss Members
2013-2014	0	-3	-3	664	0	28	4	696	-805	-109
2014-2015	4	-4	0	827	128	23	4	982	-662	320
2015-2016	3	-3	0	585	98	57	10	750	-866	-116
2016-2017	3	-3	0	689	95	52	0	836	-765	71
2017-2018	1	0	1	1010	73	68	3	1154	-754	400
Average	2	-3	0	755	79	46	4	884	-770	113









MBR0065 Page 1 of 1 8/27/2018 9:24:41AM